Canonchet Brook Site 7

Analysis by Mary Gage Photos by Steve DiMarzo Jr. © 2017. All Rights Reserved.

IMPORTANT: THIS SITE IS ON PRIVATE PROPERTY IT IS NOT OPEN TO THE PUBLIC

Overview

Sites 7, 7A, & 11 are located on a 15 acre parcel purchased by Lawton Foster in 1853 from Horace Brightman. The purchase included one half of the Brightman house located on the west side of the road ("old house" on the map.) The 15 acres may have also included a barn on the east side of the road. The barn was torn down around 1980. (It should be noted that a portion of Site 7 extends off Lawton's property onto an adjacent parcel which may have been owned by his father Jonathan Foster.) In 1868, he acquired the other half of the Brightman house along with 40 acres on the west side of road. Site 6 is located on the 40 acres.

Deeds indicate the 15 acre parcel was used for farming activities. Circa 1892, Lawton built a new house on the east side of road which is currently a private residence ("new house" on the map). Lawton lived on the farm up to his death in 1907. The farm was continued in operation by his daughter Lonsa Main.

A complete land use can be found in *Land of a Thousands Cairns* (2017) by Mary Gage and James Gage.

Note: Map can be found in book.

#1 Open-End / Closed-End on top of a boulder

Base stone: 2 1/2' H

Cairn: 2' H

Stone sizes: Large, medium, small Vertical wall conforms to outer edge of base boulder. Medium and small stones were used to fill interior. Interior mound slants downward so that one end is high and opposite end is low. Lower corner of side wall has collapsed allowing a few large stones and a small pile of smaller stones to settle on the ground.





#2 Open-End / Closed-End on top of a boulder

Base stone: 18" H Cairn: 3' H

Stone sizes: Large, medium, small Large stones were used to construct vertical wall. Medium and small stones were used in the interior sloping mound.


#3 Cross between an Open-End / Closed-End and a full vertical walled cairn

Cairn 3' across

Stone sizes: Large, small

Large stones were used in the vertical wall. Small stones presumably fill, are

seen on top



#4 Square vertical walled on the ground

Cairn: 4' W x 4' H

Stone sizes: Large, medium, small Large stones were used to construct vertical wall. Medium and small stones were used in the interior.



#5 Three stones, non-mound on the ground

Cairn: 2' H

Stone sizes: Large

Two stones were set on top of a third

wider stone on the ground.



#6 Low vertical walled on top of low exposed bedrock

Cairn: 6' W

Stone sizes: Large, medium, small Large and medium stones were used to construct vertical wall. Small stones were used in the interior.



#7 Semi-circular vertical walled on top of a boulder

Cairn conforms to top surface of base

stone

Base stone: 10" H Cairn: 2½' H

Stone sizes: Large, medium, small Large and medium stones were used to construct vertical wall. Small stones were

used in the interior fill.



#8 Vertical walled on the ground

Cairn: 31/2' H

Large stones were used to construct vertical wall. Small and medium stones were used in the interior fill.



#9 Vertical walled on top of a boulder

Cairn: 31/2' H

Stone sizes: Large, medium, small Cairn conforms to top surface of base

stone

Large stones were used to construct vertical wall. Small and medium stones

were used in the interior fill.



#10 Vertical walled on the ground cairn

Size: 41/2' H

Large stones were used to construct vertical wall. Small and medium stones

were used in the interior fill.



#11 Open-End / Closed-End on top of a boulder

Base stone: 2' H (narrow edge top with

steep sloping sides)

Cairn: 2' H

Stone sizes: Large, medium, small Large stones were used to construct vertical wall on top edge of base stone. Small and medium stones were used on

backside.



#12 Vertical walled with fill on top of a boulder

This cairn appears to have collapsed on one side or is a possible combination design of Open / Closed and Vertical Wall. The end is a thick wide vertical wall much thicker than normal Open / Closed designs.

Base stone: 1' H Cairn: 2' H

Stone sizes: Large, medium, small

Large stones in vertical wall and medium

& small stones inside



#13 Circular vertical walled with fill on the ground

Cairn: 2 1/2' H

Stone sizes: Large, small

Large stones were used to construct vertical wall. Small stones were used in

the interior fill.



#14 Three stones, non-mound on the ground

This cairn is very similar to cairn #5. Two elongated stones were placed on top of a square flat slab.

Cairn: 11/2' H x 21/2' Long



#15 Open-End / Closed-End - squareend vertical walled with sloping fill partially on exposed bedrock showing at ground level

Cairn: 6' L x 2 1/2' to 3' H

Stone sizes: Large, medium, small Vertical wall has large stones

Mound inside has medium and small

stones

Large stone block on highest top section

on top of mound

Feature: Milk white quartz (small) on top

of mound



#16 Open-End / Closed-End vertical walled with sloping mound

Cairn: 7' Long

Stone sizes: Large, medium, small

Large stones in vertical wall

Medium & small stones in mound Feature: Milk white quartz (medium) on

extreme sloping end of vertical wall



#17 Mound on top of a boulder

Base stone: 18" H Cairn: 18" H x 4' L

Stones sizes: Ex-large (1), Large, medium,

small

Stones are mixed in mound, one ex-large stone placed on end to hold smaller stones

in place on top



#18 Triangular vertical walled cairn with fill and an attached short stone wall segment

No measurements taken on Triangular cairn but it is much larger than the short stone wall segment that was 5' long. Stone sizes: Large, medium, small

A three sided cairn with vertical walls in the shape of a triangle was filled with medium and small stones to create a level top (platform like). A short five foot long segment of stone wall segment made up of large and extra large stones is attached to one point. It forms a tail like feature.

(Right) short stone wall attached to cairn forming a tail like feature





Discussion

About half of the cairns at site 7 were full vertical walled. The full vertical walled design did not show up at site 6. This shows a difference in type of design at this site. It is unknown what it means just that there is a difference.

NOTE: Steve DiMarzo conducted additional documentation in December 2016: Structures #725-765, 816-835

#725 Open-End/Closed-End on Ground

Cairn: 18" H x 3 ½' W x 4 ½' L Stone sizes: Large, medium, small



#726 Mound on Top of Boulder with Two Tails

Cairn: 18" H x 3' W x 3' L Stone sizes: Large, medium, small Feature: Two Tails one on each side of

base stone







Tail #1 Tail #2

#727 Three Stones on Ground

Cairn: 9" H x 2' W x 3' L

Stone sizes: Extra large, large, medium



#728 Multi-Stone, Non-Mound on Top of Boulder

Base stone: 18" H x 2' W x 3' L Stone sizes: Large, medium, small



#729 Mound on Ground

Cairn: 14" H x 5' W x 5' L



#730 Low Mound on Top of Boulder

Cairn: 18" H x 3' W x 5' L

Stone sizes: Large, medium, small



#731 Multi-Stone, Non-Mound on Top of Boulder

Cairn: 2' H x 2' W x 5' L

Stone sizes: Large, medium, small



#732 Low Mound Attached to Boulder

Base Stone: 10" H x 2" W x 3" L

Cairn: 3' W x 3' L

Stone sizes: Large, medium



#733 Multi-Stone, Non-Mound on Ground

Cairn: 2' H x 2' W x 5' L

Stone sizes: Large, medium, small Feature: Small stones standout



#734 Multi-Stone, Non-Mound Attached to Boulder

Cairn: 1' H x 3' W x 3' L

Stone sizes: Large, medium, small Feature: Small stones standout



Small stones →



#735 One Stone on Top of Boulder

Stone size: 1' H x 18" W x 2' L



#736 Pyramid Mound on Ground


Cairn: 3'H x 4'W x 4'L

Stone sizes: Large, medium, small Feature: Small stones standout

Rectangular indentation at base,

enclosure like, 2' W x 1'Deep







Small stones

Indentation at base

#737 Mound on Ground & on Bedrock

Mound appears to have been built partly on a stone base and partly on the ground

Cairn: 2'H x 6'W x 9'L

Stone sizes: Large, medium, small



#738 Seven Stones on Top of Boulder

Seven stones show through humus, there

may be more stones

Base stone: 1'H x 3'W x 6'L

Stone sizes: Extra large (2), medium (5)



#739 Multi-Stone, Non-Mound on Top of Boulder

Cairn: 18" H x 3' W x 3' L Stone sizes: Large, medium



#740 Four Stones Attached to Boulder

Cairn: 14"H x 2'W x 5'L

Stone sizes: Large



#741 Multi-Stone, Non-Mound on Top of Boulder

Cairn: 8" H

Base stone: 2'H x 3'W x 5'L Stone sizes: Large, medium

Feature: Small stones exposed and

standout



#742 Mound on Ground

Cairn: 1'H x 3'W x 4'L

Stone sizes: Large, medium, small

A few large stones on perimeter, mound made up of

small and medium size stones

3"-6" long, compare with cairns with small stones at

Center in site 6



#743 Split Stone Cairn

Base stone: 1'H x 3'W x 3'L Split- several stones inside

On Top- Small mound 1'W x 1½'L

Stone sizes: Medium, small Feature: small stones standout



#744 Multi-Stone, Non-Mound on Ground

Cairn: Rectangular configuration with four

large stones in corners

Cairn size: 1'H x 3'W x 7'L Stone sizes: Large, medium



#745 Single Layer of Stones on Top of Boulder

Base stone: 1'H x 3'W x 5'L Cairn: 6"H x 2'W x 4'L

Stone sizes: Large, medium, small Feature: Majority are small stones



#746 Three Stones on Top of Boulder

Base stone: 2½'W x 3½'L Stone sizes: Large, medium



#747 Seven Stones on Top of Boulder

Cairn: 3'W x 5'L

Stone sizes: Extra large, medium, small



#748 Single Layer of Stones on Top of Boulder

Cairn: 1'H x 3½'W x 4'L



#749 Stones on Top Trail to Ground

Base stone: 6" to 11/2'H x 3'W x 3'L

Stone sizes: Medium, small



#750 Eight Stones on Top of Boulder

Base stone: 1'H x 2'W x 4'L

Stone sizes: Large (3), extra small (5)




Small stones →



#751 Mound on Ground

Cairn: 1½'H x 3'W x 5'L

Stone sizes: Large, medium, small



#752 Single Layer of Stones on Top of Boulder (With exception of three stones piled up on end)

Base stone: 6"H x 3'W x 4'L Stone sizes: Large, medium, small Big-Little – Large stones juxtaposed

against small stones



#753 Mound on Ground

Cairn: 1'H x 3'W x 4'L



#754 Multi-Stone, Non-Mound on Top of Boulder

Cairn size: 1'H x 3'W x 4'L Stone sizes: Large, medium



#755 Single Layer of Stones on Top of Boulder

Base stone: 8"H x 4'W x 4'L Stone sizes: Large, medium



#756 Mound on Ground

Cairn: 20"H x 4'W x 6'L



#757 Rectangular Mound on Ground


Cairn: 1'H x 3'W x 5'L Stone sizes: Large, medium



#758 Five Stones in a Line on Ground

Similar to #740

Cairn: 6" H x 2'W x 5'L Stone sizes: Large, medium



#759 Mound on Ground

Cairn: 2'H x 3'W x 4'L





#760 Two Stones on Top of Boulder

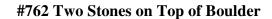
Feature: Big/Little

Stone sizes: Extra large, small (4" L)



#761 One Stone on Top of Boulder

Stone size: 6"H x 8"W x 18"L



Stone sizes: 1- Thin slab 6"L x 2"W 2- Large 6"H x 6"W x 14"L



#763 Low Mound on Top of Boulder

Base stone: 16"H x 3'W x 4'L

Cairn: Large stones on perimeter hold in small stones, similar to Vertical Walled

with fill



#764 Mound Attached to Boulder

Base stone: 1½'H x 2'W x 4'L Stone sizes: Large, medium, small



#765 Two Stones on Top of Boulder

Base stone: 1/2'H x 3'W x 4'L

Stone sizes: Large

Feature: narrow open space between

stones



Numbers starts with 816.

#816 Multi-Stone, Non-Mound Attached to Boulder

Base stone: 2'W x 3'L Cairn size: 2'W x 3'L

Stone sizes: Large, small (large outer stones around edge, smaller stones inside

Heavy humus buildup



#817 Split Stone Cairn

Base stone: ½'H x 4'W x 5'L Three stones inside split

Mound Attached?

Stone sizes: Large, medium, small



#818 Mound on Top of Boulder

Some collapse by fallen tree Cairn: 3'H x 4'W x 4'L

Base stone has wide crack – split feature?

Stone sizes: Large, medium



#819 Mound Attached to Boulder

Cairn: 14"H x 2'W x 61/2'L

Stone sizes: Large, medium. Small Feature: a lot of small stones



#820 Mound on Ground

Cairn: 1'H x 4'W x 5'L

Stone sizes: Large, medium, small




#821 Single Layer of Stones on Top of Boulder

Base stone: 8"H x 2½'W x 2½'L Stone sizes: Large, medium, small

Humus buildup



#822 Three Cairns on Top of Boulder



A - Double Layer of Stones on Top of Boulder

Base stone: 20"H

Cairn: 2'W

Stone sizes: Medium, small

B - Single/ Double Layer of Stones on Top of Boulder

Cairn: 2'W x 2'L

Stone sizes: Medium, small

Feature: One white quartz, small 2" L

C - Single Stone on Top of Boulder

In between A and B Stone size: Large



#823 Single Layer of Stones on Top of Boulder & Six Stones in Tight Group on Far Corner

A - Single Layer of Stones on Top of Boulder


Across top edge

Base stone: 2½'H x 5'W x 5'L Stone sizes: Large, medium, small

B - Six Stones in Tight Group on Far Corner

Stone sizes: Two flat in upright positions

Two large Two small



#824 Two Stones on Top of Boulder

Base stone: 1'H x 2'W x 4'L

Stone sizes: Large



#825 One Stone on Top of Boulder

Base stone: 8"H x 2'W x 4'L

Boulder

May have more small stones attached or

on top

Stone sizes: Large



#826 One Stone on Top of Boulder

May have more small stones attached or

on top

Stone sizes: Large



#827 Slab Leaning Against Boulder & Five Stones on Top of Boulder

A - Slab Leaning Against Boulder Size: 9"W x 10"H

Base stone: 20"H x 2½ W x 6'L

#827A








B - Five Stones on Top of Boulder On low level of boulder Stone size: Medium



#828 Single Layer of Stones on Top of Boulder

Base stone: 6"H x 2'W Cairn: 2'W x 3'L

Stone sizes: Large, medium, small



#829 Single Layer of Stones on Top of Boulder

Base stone: 20"H x 3'W x 6'L

Stone sizes: Large, medium, small, extra

small

Feature: white quartz, 5" L







#830 Mound on Ground

Cairn: 1'H x 3'W x 3'L Stone sizes: Large, medium



#831 Double Boulder Split Stone Cairn

A - Single Layer of Stones on Top of Boulder

Covers top

Base stone: 18" H x 3' W x 5'L Stone sizes: Large, medium

B - Two stones in split

Slabs, large







#832 One Stone on Top of Boulder

Base stone: 1'H x 1½'W x 3'L

Stone sizes: extra large – 6"H x 1'W x 2'L



#833 Four Stones on Top of Boulder

Base stone: 1'H x 2'W x 3'L Top slab possibly natural with corner

broken off and in place

Stone sizes: Slab – extra large, medium



#834 Three Stones on Top of Boulder

Base stone: 1'H x 2½'W x 2½'L Stone sizes: Large, medium



#835 Five Stones on Top of Boulder

Base stone: 1'H x 2'W x 3'L

Stone sizes: Large, medium Feature: Rectangular block set in upright position leaning against base stone

